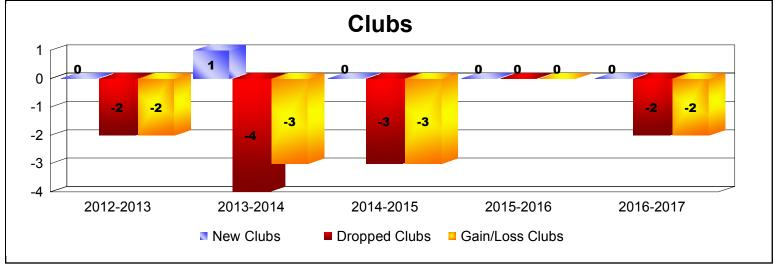
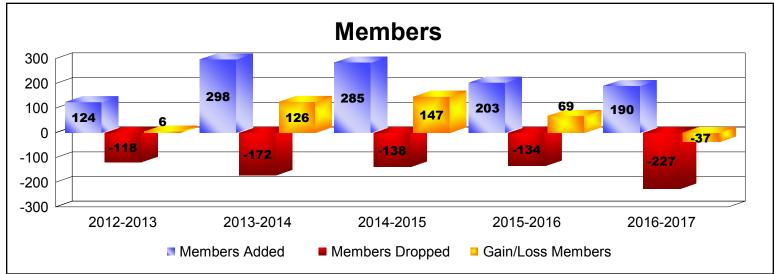
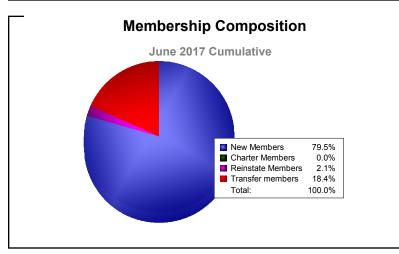
District 332 C

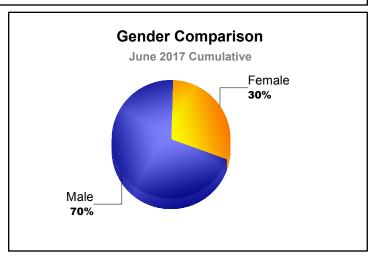
As of June 2017 Cumulative

Year	New Clubs	Dropped Clubs	Gain/ Loss Clubs	New Members	Charter Members	Reinstate Members	Transfer Members	Total Member Added	Total Members Dropped	Gain/ Loss Members
2012-2013	0	-2	-2	109	0	4	11	124	-118	6
2013-2014	1	-4	-3	226	30	0	42	298	-172	126
2014-2015	0	-3	-3	282	0	0	3	285	-138	147
2015-2016	0	0	0	200	0	3	0	203	-134	69
2016-2017	0	-2	-2	151	0	4	35	190	-227	-37
Average	0	-2	-2	194	6	2	18	220	-158	62









MBR0065 Page 1 of 1 7/21/2017 12:50:31PM